

March 28, 2024

## Daily Currency & Commodities Outlook

Daily Recommendations							
Commodity/Index	Expiry	Action	Entry	Target	Stop Loss	Time Frame	
Crude Oil	April	Buy	6760-6770	6920	6670	Intraday	
USDINR	April	Sell	83.42-83.43	83.30	83.52	Intraday	

**Research Analysts** 

Jay Thakkar jay.thakkar@icicisecurities.com Raj Deepak Singh rajdeepak.singh@icicisecurities.com

Saif Mukadam saif.mukadam@icicisecurities.com Anup Sahu anup.sahu@icicisecurities.com

## Daily Snapshot



### **News and Developments**

- Spot gold prices ended on the positive note gaining more than 0.7% yesterday as buying momentum continued for the metal, backed by expectation of 3 rate cuts by US Fed in this year. Additionally, demand for safe haven remained intact due to escalating tension in Middle East and eastern Europe. Meanwhile, strength in dollar capped further upside in the prices
- Dollar index ended on the positive note on quarter end demand for the dollar. Meanwhile, sharp upside was capped as investors remained cautious ahead of key US inflation data, which could provide more clues on the Federal Reserves policy path
- Yen recovered slightly from its lowest level since 1990 after Japan's top monetary officials met to discuss the rapidly weakening currency and recommended that they were ready to intervene
- As per CME Fedwatch tool, expectations for Fed to cut rate in June slipped to 57.8% from 63.8% a day ago while, prospects of no rate cut increased to 37.5% from 29.8% a day ago
- US Treasury yields slipped after a robust auction of \$43 billion in 7-year Treasury notes. Yield on benchmark US 10-year treasury note slipped to 4.192% and 2-year treasury yield, which typically moves in step with interest rate expectations edged lower to 4.574%.
- MCX Crude oil prices ended on the negative note losing more than 0.5% yesterday amid strong dollar and surprise jump in US crude oil inventories. As per EIA US crude oil stocks rose by 3.2 million barrels while gasoline stocks rose by 1.3 million barrels in the week ended 22<sup>nd</sup> March.
- Copper prices ended on the positive note on reports that smelters will have another meeting on plans to bring forward maintenances and reduce loss making capacity due to shortage of copper concentrates

Price Performance						
Commodity	LTP (₹)	Change	LTP (\$)	Change		
Gold	66367	0.38%	2194.79	0.73%		
Silver	74662	0.19%	24.65	0.79%		
Copper	755.2	-0.07%	8849.50	-0.14%		
Aluminium	207.5	-0.67%	2298.50	-0.22%		
Zinc	213.7	-1.02%	2437.00	-0.20%		
Lead	176.1	0.17%	2003.00	-0.84%		
WTI Crude Oil	6776	-0.60%	81.35	-0.33%		
US Nat Gas	144.4	-4.18%	1.72	9.08%		

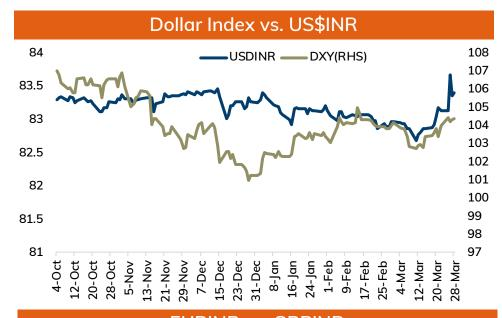
Domestic Currencies						
Futures	Close	% Change	Open Interest	Change in OI	Volume	Change in Vol
USDINR (26th Apr)	83.41	0.06%	4057581	2475538	2707406	326213
EURINR (26th Apr)	90.42	-0.02%	114042	90021	162637	104073
GBPINR (26th Apr)	105.37	-0.08%	174703	128914	271672	185255

Daily Strategy I offow ap								
Commodity/Index	Expiry	Action	Entry	Target	Stoploss	Comment		
Natural Gas	April	Sell	152-152.50	145	156	Not Initiated		
USDINR	April	Sell	83.40-83.41	83.20	83.50	Exit At Cost		

Daily Strategy Follow-up

## **Currency Outlook**







#### Rupee Outlook

- Rupee depreciated towards the end of the session yesterday amid aggressive dollar bids by the importers, while likely central bank intervention capped its losses. Weakness in major Asian peers also weighed on the rupee.
- USDINR is expected to face stiff resistance near 83.50 and move towards 83.25 on expectation of intervention by RBI. Further, forecast of mixed set of economic numbers from US and moderation in key inflation number would restrict the upside in the dollar. Moreover, improved risk appetite and better than expected CAD numbers would help the rupee to regain its strength. USDINR April is likely to face the hurdle near 83.50 and move back towards 83.30. A move below 83.30 it would slide towards 83.20.

#### **Euro and Pound Outlook**

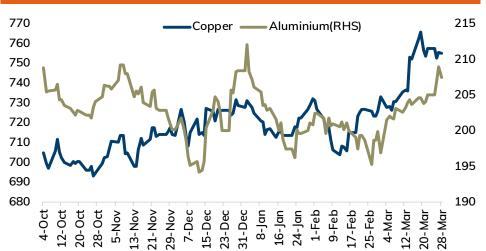
- Euro gave up early advance and edged lower due to dovish comments from ECB Governing council member Kazaks, who expressed support for a rate cut in June. Meanwhile, better than expected Eurozone economic confidence helped it to trim its losses. EURUSD is expected to consolidate in the band of 1.08 and 1.0860. Forecast of improved retails sales numbers from Germany would provide some support to the pair to hold the key support at 1.08. EURINR April is likely to find support near 90.20 and move towards 90.70. Only close below 90.20 it would test 90.00.
- Pound mostly remained in a tight range yesterday. Strong dollar restricted its upside. The pair is expected to consolidate in the band of 1.2580 and 1.2680. Only a move below 1.2580 would open the downside towards 1.2540. GBPINR April is likely move in the band of 105.00 and 105.80. Only a move below 105.00 it would slip towards 104.80 level.

### Metal's Outlook









#### **Bullion Outlook**

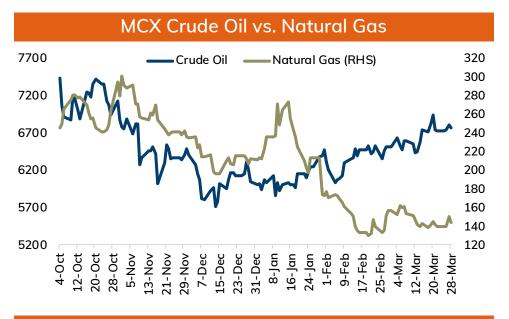
- Spot gold is likely to hold the support near \$2180 levels and rise towards \$2200 levels amid expectation of correction in dollar and softening of US treasury yields. US yields and dollar may move south on expectation of lower inflation figures, which may support Fed move to start cutting rates this year. Moreover, investors will remain cautious ahead of slew of economic data from US to gauge economic health and get clues on potential timing of first rate cut. As per CME FedWatch tool traders are now pricing in more than 58% probability that Fed will begin cutting rates in June. Moreover, demand for safe haven may increase on mounting tension in Middle East and eastern Europe.
- MCX Gold April prices is likely to rise towards 66,700 level as long as it stays above 66,000 levels
- MCX Silver May is expected to follow gold and rise back towards 75,500 level as long as it sustains above 74,100 level.

#### **Base Metal Outlook**

- Copper prices are expected to trade with the negative bias as market participants await further detail on plans by Chinese smelters to cut production. Additionally, investors will remain cautious ahead of data from major economies to gauge economic health of the countries. Furthermore, investors are still worried about China's troubled and debtladen property sector. Meanwhile, sharp downside may be cushioned on expectation of correction in dollar and decline in LME inventories
- MCX Copper is expected to move south towards 754 level as long as it stays below 765 level. A break below 754 would open doors for 750 levels
- Aluminum is expected to slip back towards 206 level as long it remains below 209 level

## **Energy Outlook**





Daily Commodity Pivot Levels						
Commodity	S2	S1	Pivot	R1	R2	
Gold	65814	66090	66295	66571	66776	
Silver	74136	74399	74622	74885	75108	
Copper	749.3	752.2	754.9	757.9	760.6	
Aluminium	207.5	207.5	207.5	207.5	207.6	
Zinc	212.8	213.2	213.7	214.2	214.7	
Lead	176.0	176.0	176.1	176.1	176.1	
Crude Oil	6689	6733	6766	6810	6843	
Nat Gas	139	142	146	149	153	

#### **Energy Outlook**

- NYMEX Crude oil is expected to rise further towards \$82.50 levels on concerns over supply disruption due to ongoing geopolitical tension in eastern Europe and Middle East. Additionally, major central banks flagged a potential rate cut later in this year, supportive for economic growth. Meanwhile, sharp upside may be capped as US crude oil and gasoline inventories rose unexpectedly last week driven by a rise in crude imports and sluggish gasoline demand. Moreover, investors will remain cautious ahead of OPEC+ meeting scheduled next week, where group is unlikely to make any changes in oil output policy
- MCX Crude oil is likely to rise towards 6920 levels as long as it trades above 6670 levels.
- MCX Natural gas April is expected to slip further towards 140 levels as long as it stays below 150 levels ahead of EIA natural gas inventories

	Daily Currency Pivot Levels					
Futures	S2	S1	Pivot	R1	R2	
US\$INR (Mar)	83.25	83.33	83.43	83.51	83.61	
US\$INR (Apr)	83.32	83.40	83.50	83.57	83.67	
EURINR (Mar)	90.23	90.33	90.41	90.50	90.59	
EURINR (Apr)	90.39	90.48	90.55	90.64	90.72	
GBPINR (Mar)	105.03	105.20	105.32	105.50	105.62	
GBPINR (Apr)	105.13	105.28	105.40	105.55	105.67	
JPYINR (Mar)	55.19	55.37	55.47	55.65	55.76	
JPYINR (Apr)	55.53	55.71	55.83	56.01	56.13	

# **Key Parameters**



Major Currency Pairs						
Currencies	Close	Pvs. Close	% Change			
DXY	104.35	104.30	0.05%			
US\$INR	83.38	83.29	0.11%			
EURUSD	1.0828	1.0831	-0.03%			
EURINR	90.28	90.41	-0.14%			
GBPUSD	1.2640	1.2628	0.10%			
GBPINR	105.28	105.40	-0.12%			

	10 year government - Global Bonds Yields						
Country	Close	Pvs. Close	Change				
India	7.069	7.090	-0.021				
US	4.190	4.232	-0.0413				
Germany	2.292	2.350	-0.058				
UK	3.932	3.971	-0.039				
Japan	0.725	0.739	-0.014				

US Crude Stocks Change (Barrels)						
Release Date	Time (IST)	Actual	Forecast			
3/27/2024	8:00 PM	3.2M	-0.7M			
3/20/2024	8:00 PM	-2.0M.	-0.9M			
3/13/2024	8:00 PM	-1.5M	0.9M			
3/6/2024	9:00 PM	1.4M	2.4M			
2/28/2024	9:00 PM	4.2M	3.1M			
2/22/2024	9:30 PM	3.5M	3.9M			
2/14/2024	9:00 PM	12.0M	3.3M			

LME Warehouse Stocks (Tonnes)						
Commodity	Current Stock	Change in Stock	% Change			
Copper	113100	-4300	-3.66%			
Aluminium	556525	750	0.13%			
Zinc	263550	-2450	-0.92%			
Lead	267850	0	0.00%			
Nickel	76836	-240	-0.31%			

### **Economic Calendar**



Date & Time (IST)	Country	Data & Events	Actual	Expected	Previous	Impact
Monday, March 25, 2024						
7:30 PM	US	New Home Sales	662k	675k	664k	Medium
Tuesday, March 26, 2024						
6:00 PM	US	Durable Goods Orders m/m	1.00%	1.20%	-6.20%	Medium
6:30 PM	Europe	S&P/CS Composite-20 HPI y/y	6.60%	6.60%	6.10%	Medium
7:30 PM	US	CB Consumer Confidence	107	106.90	106.70	High
Wednesday, March 27, 2024						
8:00 PM	US	Crude oil Inventories	3.2M	(-0.7)M	(-2.0)M	Medium
Thursday, March 28, 2024						
3:30 AM	US	FOMC Member Waller Speaks		-	-	High
12:30 PM	Europe	German Retail Sales m/m		0.40%	-0.40%	Medium
6:00 PM	US	Final GDP q/q		3.2%	3.2%	High
7:00 PM	US	Unemployment Claims		219K	224K	Medium
7:30 PM	US	Pending Home Sales m/m		1.5%	-4.9%	High
7:30 PM	US	Revised UoM Consumer Sentiment		76.5	76.5	High
Friday, March 29, 2024						
6:00 PM	US	Core PCE Price Index m/m		0.30%	0.40%	High
9:00 PM	US	Fed Chair Pow ell Speaks		-	-	High





Pankaj Pandey Head – Research pankaj.pandey@icicisecurities.com

ICICI Direct Research Desk,

ICICI Securities Limited,

Third Floor, Brillanto House,

Road No 13, MIDC,

Andheri (East)

Mumbai – 400 093

research@icicidirect.com

8

### Disclaimer



I/We, Jay Thakkar MBA (Finance), Raj Deepak Singh BE, MBA (Finance), Saif Mukadam BSc, MMS (Finance), Anup Sahu BSc, MBA (Finance) Research Analysts, authors and the names subscribed to this report, hereby certify that all of the views expressed in this research report accurately reflect our views about the subject issuer(s) or view(s) in this report, the also certify that no part of our compensation was, is, or will be directly or indirectly or indirectly related to the specific recommendation(s) or view(s) in this report have above mentioned and view or traceived any compensation from the componies mentioned in the report in the preceding twelve months and do not serve an officer, director or employee of the componies mentioned in the report in the

Terms & conditions and other disclosures:

ICICI Securities Limited (ICICI Securities) is a full-service, integrated investment banking and is, inter alia, engaged in the business of stock brokering and distribution of financial products.

ICICI Securities is Sebi registered stock broker, merchant banker, investment adviser, portfolio manager and Research Analyst. ICICI Securities is registered with Insurance Regulatory Development Authority of India Limited (IRDAI) as a composite corporate agent and with PFRDA as a Point of Presence. ICICI Securities Limited Research Analyst SEBI Registration Number – INH000000990. ICICI Securities Limited SEBI Registration is INZ000183631 for stock broker. Registered Office Address: ICICI Venture House, Appasaheb Marathe Marg, Prabhadevi, Mumbai – 400 025. CIN: L67120MH1995PLC086241, Tel: (91 22) 6807 7100. ICICI Securities is a subsidiary of ICICI Bank which is India's largest private sector bank and has its various subsidiaries engaged in businesses of housing finance, asset management. Iffe insurance, general insurance, energl insurance, energl insurance.

#### Investments in securities market are subject to market risks. Read all the related documents carefully before investing.

Registration granted by Sebi and certification from NISM in no way guarantee performance of the intermediary or provide any assurance of returns to investors. None of the research recommendations promise or guarantee any assured, minimum or risk-free return to the investors.

Name of the Compliance officer (Research Analyst): Mr. Atul Agrawal
Contact number: 022-40701000 E-mail Address: complianceofficer@icicisecurities.com

For any queries or grievances: Mr. Prabodh Avadhoot Email address: headservicequality@icicidirect.com Contact Number: 18601231122

ICICI Securities is one of the leading merchant bankers/ underwriters of securities and participate in virtually all securities trading markets in India. We and our associates might have investment banking and other business relationship with a significant percentage of companies covered by our Investment Research Department. ICICI Securities and its analysts, persons reporting to analysts and their relatives are generally prohibited from maintaining a financial interest in the securities or derivatives of any companies that the analysts cover.

Recommendation in reports based on technical and derivative analysis centre on studying charts of a stock's price movement, outstanding positions, trading volume etc as opposed to focusing on a company's fundamentals and, as such, may not match with the recommendation in fundamental reports. Investors may visit icicidirect.com to view the Fundamental and Technical Research Reports.

Our proprietary trading and investment businesses may make investment decisions that are inconsistent with the recommendations expressed herein.

The information and opinions in this report have been prepared by ICICI Securities and are subject to change without any notice. The report and information contained herein is strictly confidential and meant solely for the selected recipient and may not be altered in any way, transmitted to, copied or distributed, in part or in whole, to any other person or to the media or reproduced in any form, without prior written consent of ICICI Securities. While we would endeavour to update the information herein on a reasonable basis, ICICI Securities is under no obligation to update or keep the information current. Also, there may be regulatory, compliance or other reasons that may prevent ICICI Securities from doing so. Non-rated securities indicate that rating on a particular security has been suspended temporarily and such suspension is in compliance with applicable regulations and/or ICICI Securities policies, in circumstances where ICICI Securities might be acting in an advisory capacity to this company, or in certain other circumstances.

This report is based on information obtained from public sources and sources believed to be reliable, but no independent verification has been made nor is its accuracy or completeness guaranteed. This report and information herein is solely for informational purpose and shall not be used or considered as an offer document or solicitation of offer to buy or sell or subscribe for securities or other financial instruments. Though disseminated to all the customers simultaneously, not all customers may receive this report as a seme time. ICICI Securities will not treat recipients as customers by virtue of their receiving this report. Nothing in this report constitutes investment, legal, accounting and tax advice or a representation that any investments or strategy is suitable or propriate to your specific circumstances. The securities discussed and opinions expressed in this report may not be suitable for all investors, who must make their own investment deicisions, based on their own investment objectives, financial positions and needs of specific recipient. This may not be taken in substitution for the exercise of independent judgment by any recipient. The recipient should independently evaluate the investment risks. The value and return on investment may vary because of changes in interest rates, foreign exchange rates or any other reason. ICICI Securities accepts no liabilities whatsoever for any loss or damage of any kind arising out of the use of this report. Past performance is not necessarily a guide to future performance. Investors are advised to see Risk Disclosure Document to understand the risks associated before investing in the securities markets. Actual results may differ materially from those set forth in projections. Forward-looking statements are not predictions and may be subject to change without notice.

ICICI Securities or its associates might have managed or co-managed public offering of securities for the subject company or might have been mandated by the subject company for any other assignment in the past twelve months.

ICICI Securities or its associates might have received any compensation from the companies mentioned in the report during the period preceding twelve months from the date of this report for services in respect of managing or co-managing public offerings, corporate finance, investment banking or merchant banking, brokerage services or other advisory service in a merger or specific transaction.

ICICI Securities or its associates might have received any compensation for products or services other than investment banking or merchant banking or brokerage services from the companies mentioned in the report in the past twelve months.

ICICI Securities encourages independence in research report preparation and strives to minimize conflict in preparation of research report. ICICI Securities or its analysts did not receive any compensation or other benefits from the companies mentioned in the report or third party in connection with preparation of the research report. Accordingly, neither ICICI Securities nor Research Analysts and their relatives have any material conflict of interest at the time of publication of this report.

Compensation of our Research Analysts is not based on any specific merchant banking, investment banking or brokerage service transactions.

ICICI Securities or its subsidiaries collectively or Research Analysts or their relatives do not own 1% or more of the equity securities of the Company mentioned in the report as of the last day of the month preceding the publication of the research report.

### Disclaimer



Since associates of ICICI Securities and ICICI Securities as an entity are engaged in various financial service businesses, they might have financial interests or actual/ beneficial ownership of one percent or more or other material conflict of interest in various companies including the subject company/companies mentioned in this report.

ICICI Securities may have issued other reports that are inconsistent with and reach different conclusion from the information presented in this report.

Neither the Research Analysts nor ICICI Securities have been engaged in market making activity for the companies mentioned in the report.

We submit that no material disciplinary action has been taken on ICICI Securities by any Regulatory Authority impacting Equity Research Analysis activities.

This report is not directed or intended for distribution to, or use by, any person or entity who is a citizen or resident of or located in any locality, state, country or other jurisdiction, where such distribution, publication, availability or use would be contrary to law, regulation or which would subject ICICI Securities and affiliates to any registration or licensing requirement within such jurisdiction. The securities described herein may or may not be eligible for sale in all jurisdictions or to certain category of investors. Persons in whose possession this document may come are required to inform themselves of and to observe such restriction.